✓H TracPhone[®] Fleet One Quick Start Guide



This guide provides basic operation information for the TracPhone Fleet One satellite communications system. For complete installation, operation, setup, and diagnostics information, refer to the User and Installation Manual. If you need any assistance, please contact KVH Technical Support.

Technical Support

North/South America, Australasia: Phone: +1 401 847-3327 E-mail: support@kvh.com **Europe, Middle East, Africa, Asia-Pacific:** Phone: +45 45 160 180 E-mail: support@emea.kvh.com

How to Make a Voice Call

FROM the Fleet One Terminal

Direct:

Dial 00<Country Code><Phone No.># or off-hook key

Using the Phone Book:

Dial 00<Short Dial No.># or off-hook key

Redial:

Last called: Dial 0*# or off-hook key Last answered: Dial 00*# or off-hook key

Local Onboard (call to another handset):

Dial <Local No.># or off-hook key Example: 0301# (analog) or 0501# (IP handset or smartphone connected via WLAN)

TO the Fleet One Terminal

Direct:

Dial +<Fleet One Phone No.> Example: +870 772420567

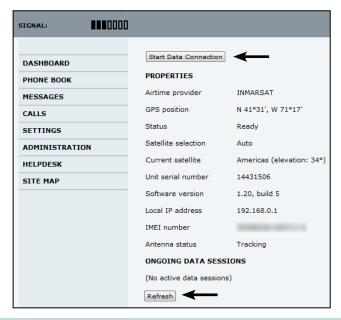
"+" = International call prefix; varies by country

MobileLink:

- 1. International: Dial +1 212-401-0650 N. America: Dial 1-877-202-0367
- 2. Select a language when prompted
- 3. Dial <6-digit MobileLink Access Code>#

The access code is linked to the terminal's phone number.

How to Access the Internet



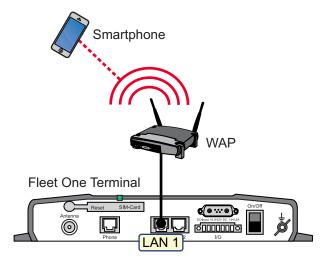
You can access the Internet using any device connected to the terminal (such as a smartphone or laptop).

- On a connected device, start your web browser and enter http://ut.bgan or the IP address of the Fleet One terminal; default is http://192.168.0.1. (Your browser's proxy server settings must be disabled.)
- 2. At the web interface dashboard, click **Start Data Connection**. You should now have access to the Internet. Click **Refresh** to update status.
- 3. When you are finished using the Internet, return to the dashboard and click **Stop Data Connection**.

Using the web interface, you can set up the terminal to automatically start a data connection at startup. See the User and Installation Manual for details.

©2015 KVH Industries, Inc., All rights reserved. KVH and TracPhone are registered trademarks of KVH Industries, Inc. All other trademarks are the property of their respective companies. The information in this document is subject to change without notice. No company shall be liable for errors contained herein. 54-1128 Rev. A

How to Use a Smartphone with Fleet One



* Set up the same user name and password in your phone and the Fleet One web interface (go to SETTINGS > IP Handsets). See the User and Installation Manual for details. To use a smartphone or other wireless device with the Fleet One system, you first need to connect a wireless access point (WAP) to the terminal to establish a WLAN. The Fleet One terminal does not have built-in Wi-Fi.

To make calls via the WLAN, an SIP client (or app) must be installed on your smartphone with the following SIP server details:

SIP Server Address and Port: Default address: 192.168.0.1, Port: 5060

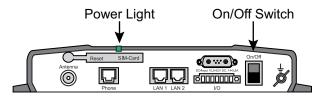
User Name:

Local No. in Fleet One (0501 to 0504)*

Password: Default: Same as user name*

Codec Priority: Highest priority codec type: G.711

Status Indicators



SIGNAL:	\bowtie
	WRITE NEW MESSAGE:
DASHBOARD	4
CONNECT	
PHONE BOOK	
MESSAGES	
Inbox	 Please note that text over 160 characters will be sent as multiple messages.
Write message	This will be sent as 1 message(s)
Outbox	
Sent	Delivery notification: 🔿 Yes 💿 No
Message settings	Recipient: Send

Power Light

i onor Light	
State	Indication
Off	Powered off, or no power input
Green	Powered on, normal operation
Green, Flashing	Starting up
Orange, Flashing	Shutting down

Web Interface Icon Bar

lcon	Indication
	Satellite signal strength
	A new SMS message has arrived; click the icon to see new messages
\triangle	An event is active; click the icon to see a list of active events



KVH Industries A/S EMEA Headquarters Kokkedal, Denmark Tel: +45.45.160.180 Fax: +45.45.160.181 E-mail: info@emea.kvh.com



KVH Industries, Inc. World Headquarters Middletown, RI U.S.A. Tel: +1.401.847.3327 Fax: +1.401.849.0045 E-mail: info@kvh.com KVH Industries Pte Ltd. Asia-Pacific Headquarters Singapore Tel: +65.6513.0290 Fax: +65.6472.3469 E-mail: info@apac.kvh.com

