

BatteryLink MULTISTAGE CHARGER UITH DON'T GET STRANDED WITH A DEAD BATTERY

Charge two batteries at or away from the dock or garage with a multistage battery charger and integrated Automatic Charging Relay (ACR)

- AC CHARGING AT THE DOCK OR GARAGE: Use AC shore power to charge two isolated battery banks with the 3 Stage battery charger
- DC CHARGING AWAY FROM THE DOCK OR GARAGE: Share the DC power from the alternator with both the Start and the Auxiliary battery through the integrated ACR
- BATTERY TEMPERATURE COMPENSATION prolongs battery life
- Start isolation protects sensitive electronics from voltage sags and spikes
- Includes LED remote indicator for charge status at the helm
- · Snap-on insulating cover
- Emergency jump start by combining both batteries if start battery is low (20A model only)



AC & DC Battery Charging Explained

DC Charging (Away from the Dock or Garage)

The BatteryLink® Charger incorporates DC charging through an integrated Automatic Charging Relay (ACR). An ACR uses a relay combined with a voltage sensing circuit. When a DC charge is applied to the start battery, and causes the voltage to rise above 13.0V, the relay closes and combines the two batteries to share the charge. When the charge is taken away or a load on the battery causes the voltage to drop below 12.75V, the relay will open, isolating the two batteries. This means that even when the BatteryLink® Charger is disconnected from AC power you can charge both your battery banks with a DC charging source, like an engine alternator.

AC Charging (At the Dock or Garage)

The BatteryLink® Charger is powered by AC when the cord is plugged in, and will source current to charge your batteries. However, unlike a typical two bank charger, the BatteryLink® Charger will charge both batteries simultaneously using the integrated ACR. This works in the same way as when an external DC charging source is used. When AC power is applied, and the voltage of the start battery rises above 13.0V, the ACR will close. This combines the batteries, allowing charge current to flow to the auxiliary battery as well as the start battery. For this reason, the BatteryLink® Charger can only be used in 12V applications.



BatteryLINK CHARGERS

Specifications

Nominal Output Voltage	12V DC	
Output Connections	2 positive, 1 negative	
Universal AC Input Voltage	100V-240V AC	
Input Frequency	50/60 Hz	
Typical Float Voltage	13.5V DC	
ACR Combine Voltage (2 min.)	13.0V	
ACR Combine Voltage (30 sec.)	13.5V	
ACR Open Voltage (10 sec.)	12.35V	
ACR Open Voltage (30 sec.)	12.75V	
Terminal Stud Size	1/4"-20 (accepts M6 ring terminal)	
Maximum 1/4" Terminal Stud Torque	60 in-lb (6.8 Nm)	
Positive Terminal Stud Size (20A model)	3/8"-16 (accepts M10 ring terminal)	
Maximum 3/8" Terminal Stud Torque	140 in-lb (15.8 Nm)	
Quick Connect Terminal Size	1/4" x 0.032"	
Warranty	5 Year	
Battery Types	Flooded, AGM, TPPL	

North American Models

PN	Description	Total Output Current	ACR Continuous Rating	Plug Style
7605	10A BatteryLink [®] Charger	10A	65A	North American: NEMA 5-15P
7608	20A BatteryLink® Charger	20A	170A	North American: NEMA 5-15P

Regulatory

Designed and constructed for compliance to UL-1236 Marine, CSA 22.2 No. 107.2 and ABYC A-31 standards. Ignition protected per ISO 8846 and SAE J1171. Meets FCC Part 15, Class B requirements. Designed and tested to comply with California Energy Commission (CEC) efficiency standards.

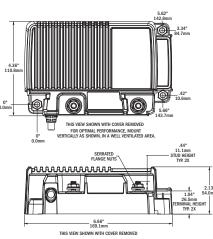
IP67 - protected against immersion up to 1 meter for 30 minutes

International Models

PN	Description	Total Output Current	ACR Continuous Rating	Plug Style
7603	10A BatteryLink [®] Charger	10A	65A	International: Bare wire
7604	10A BatteryLink [®] Charger	10A	65A	European: CEE 7/7
7606	20A BatteryLink [®] Charger	20A	170A	International: Bare wire
7607	20A BatteryLink® Charger	20A	170A	European: CEE 7/7

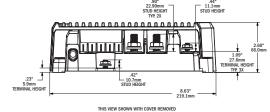
Regulatory

CE Certified, Designed and constructed for compliance to EN60335-2-29. Ignition protected per ISO 8846 and SAE J1171. IP67 - protected against immersion up to 1 meter for 30 minutes



10A BatteryLink Charger

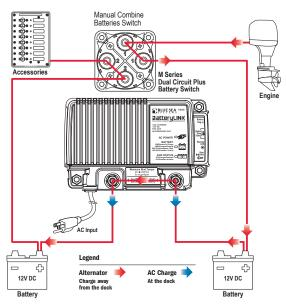
0.0mm TYP. 2X 5.0 143. пппп 4.29" 0 4.70*_ 119.5mm 0 THIS VIEW SHOWN WITH COVER REMOVED FOR OPTIMAL PERFORMANCE, MOUNT VERTICALLY AS SHOWN, IN A WELL VENTILATED AREA



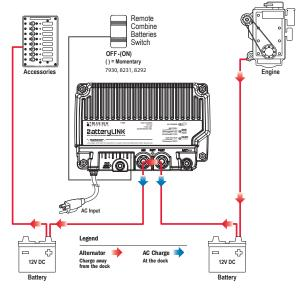
20A BatteryLink Charger

OPERATIONAL DIAGRAMS

10A BatteryLink Chargers



20A BatteryLink Chargers





425 Sequoia Drive Bellingham, WA 98226 USA p 360.738.8230 www.bluesea.com